



# 92 MM STUD WALL INSTALLATION HORIZONTAL CONFIGURATION

# Horizontal Configuration stud WALL STANDARD MODULE

# FOR INFORMATION

# COPYRIGHT

These designs, details and/or specifications and the Copyright Therein, remain the property of

# Frontek Australia.

and shall not be divulged in any form whatsoever without written permission of **Frontek Australia.** 

All fixings sizes and types to be engineered by constructors

# DRAWING DESCRIPTION STANDARD MODULE

FACADE TYPE
92 MM STUD WALL

FRONTEK SYSTEM
HORIZONTAL CONFIGURATION

DRAWN BY BEATRIZ QUINTANA

FIRST DRAWN DATE 16/05/2018

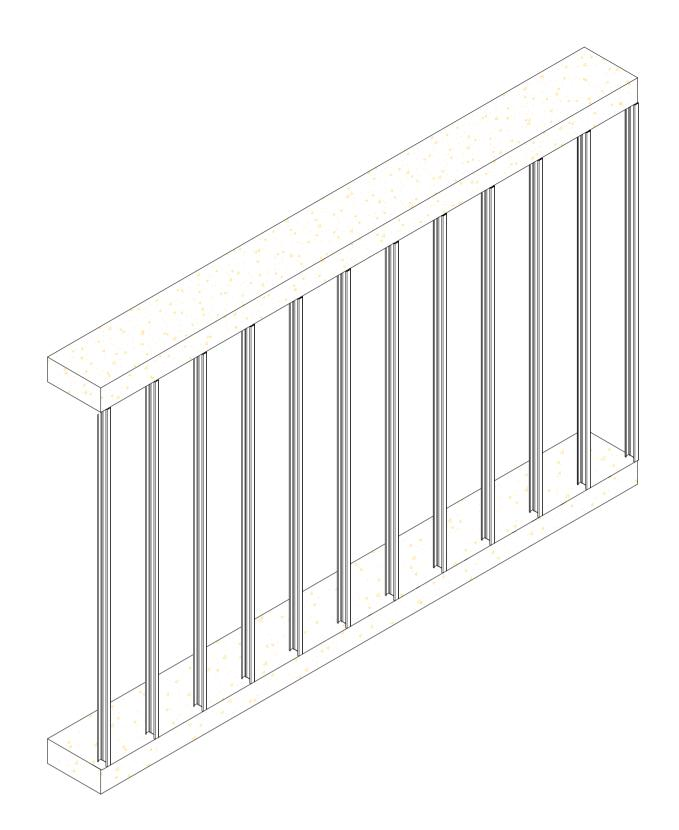
REVIEWED BY

SCALE 1/150 SIZE A3

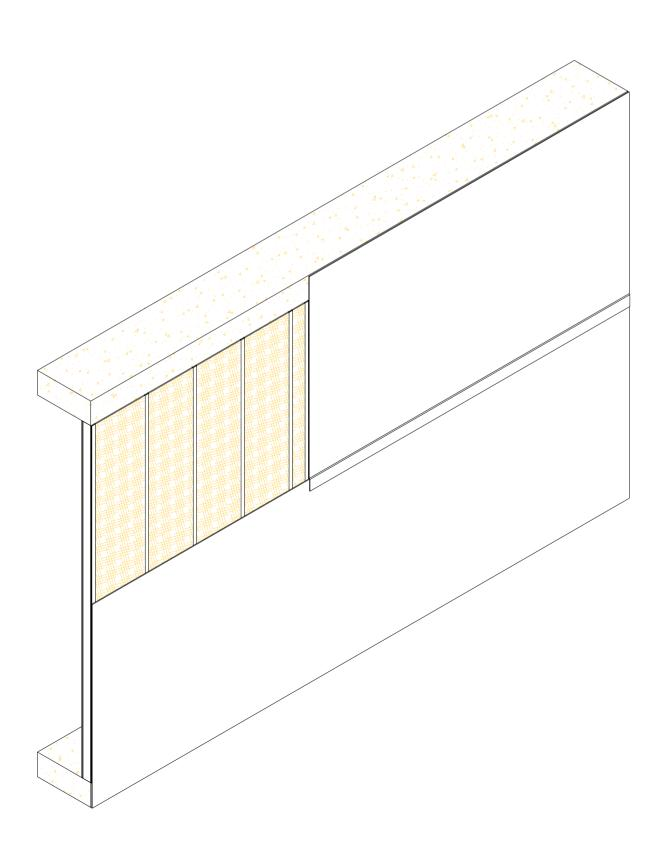
DRAWING NO. V100



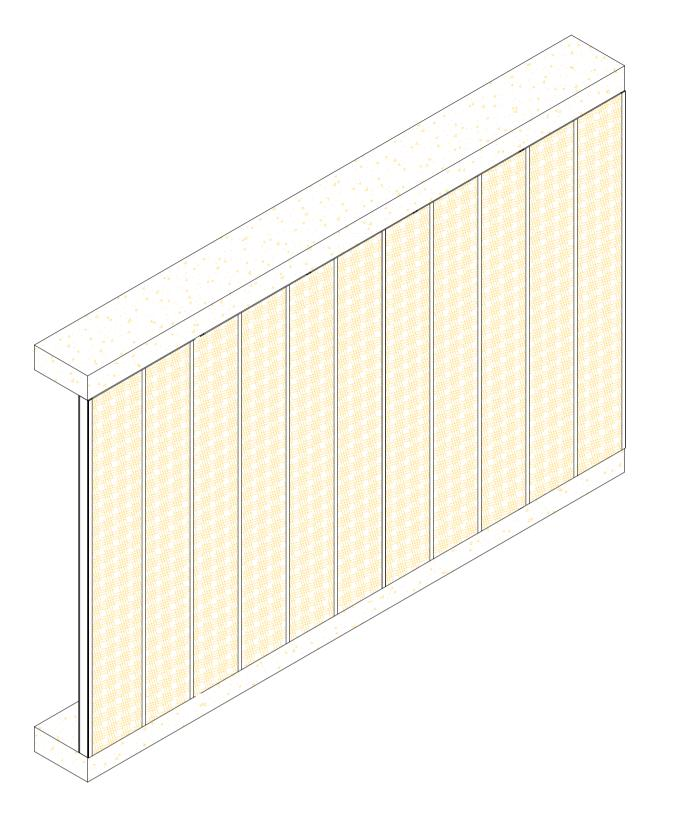
# ASSEMBLING PROCESS



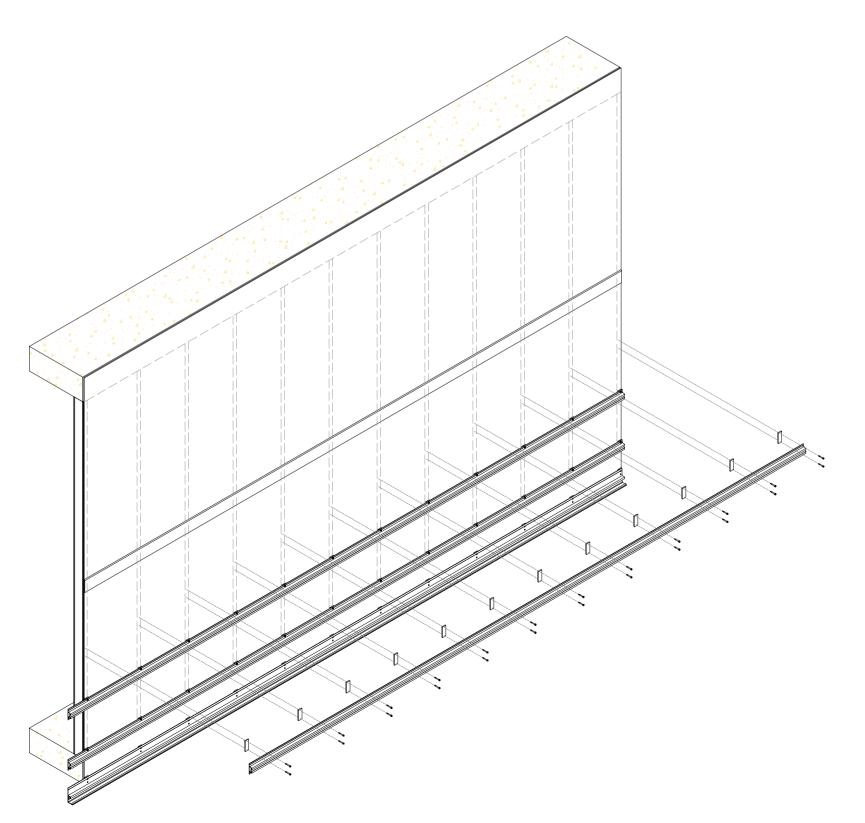
1. WALL STUDS



3. ENGINEREED BACKPAN



2. WALL INSULATION



4. FRONTEK FT04-01 [1] HORIZONTAL INSTALLATION RAIL

# FOR INFORMATION

# **COPYRIGHT**

These designs, details and/or specifications and the Copyright Therein, remain the property of

# Frontek Australia.

and shall not be divulged in any form whatsoever without written permission of **Frontek Australia.** 

All fixings sizes and types to be engineered by constructors

# DRAWING DESCRIPTION

ASSEMBLING PROCESS

# FACADE TYPE

92 MM STUD WALL

# FRONTEK SYSTEM

HORIZONTAL CONFIGURATION

# DRAWN BY

BEATRIZ QUINTANA

FIRST DRAWN DATE 16/05/2018

SIZE A3

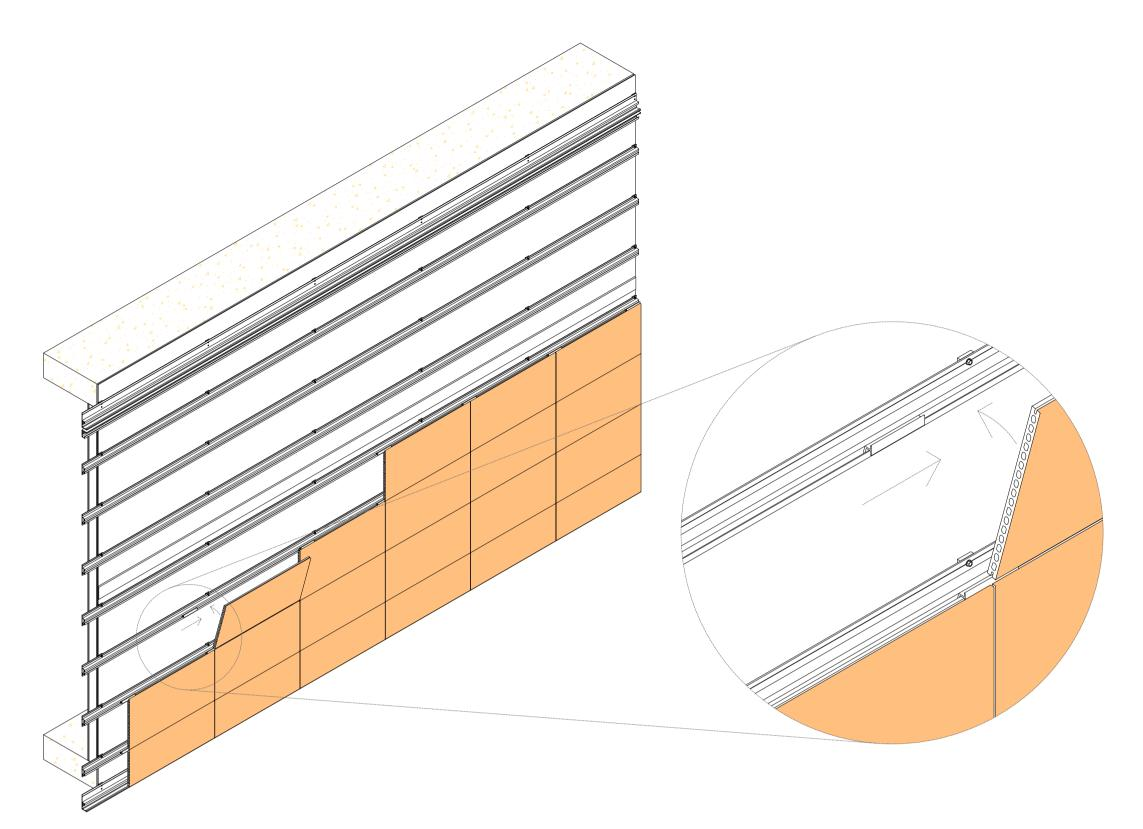
REVIEWED BY

SCALE 1/20

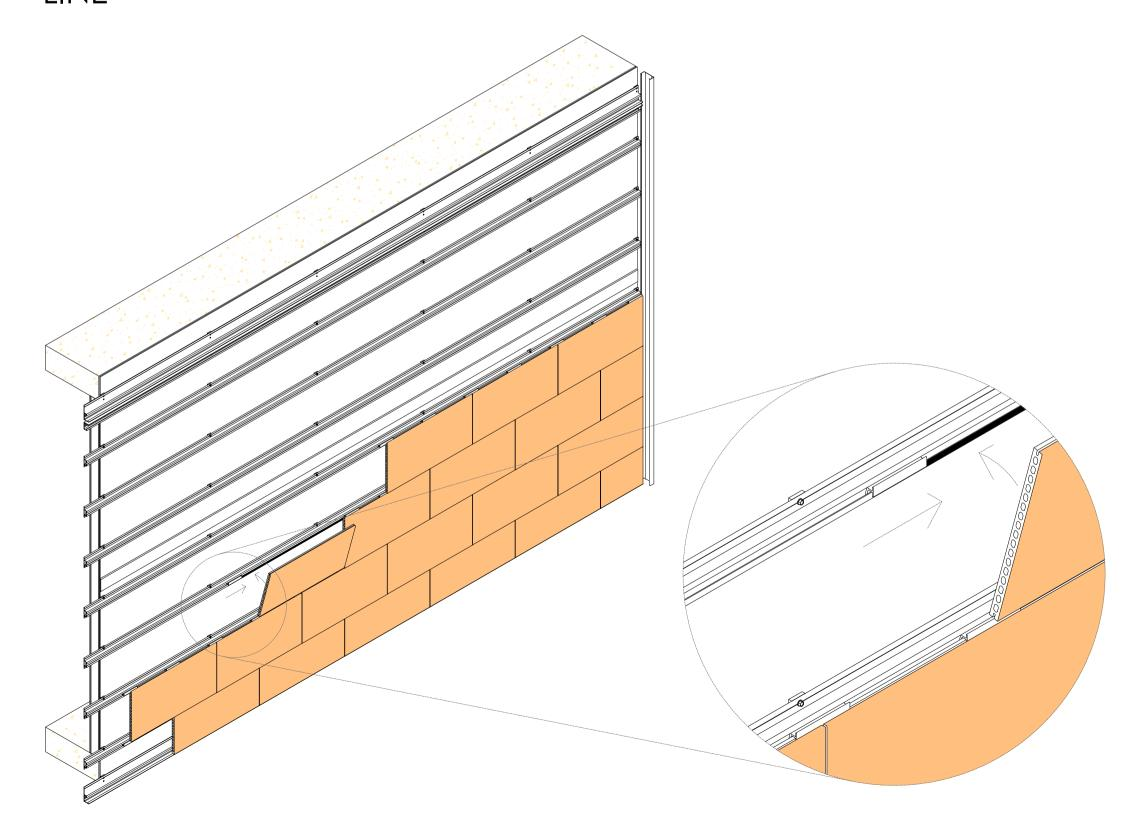
DRAWING NO. V101



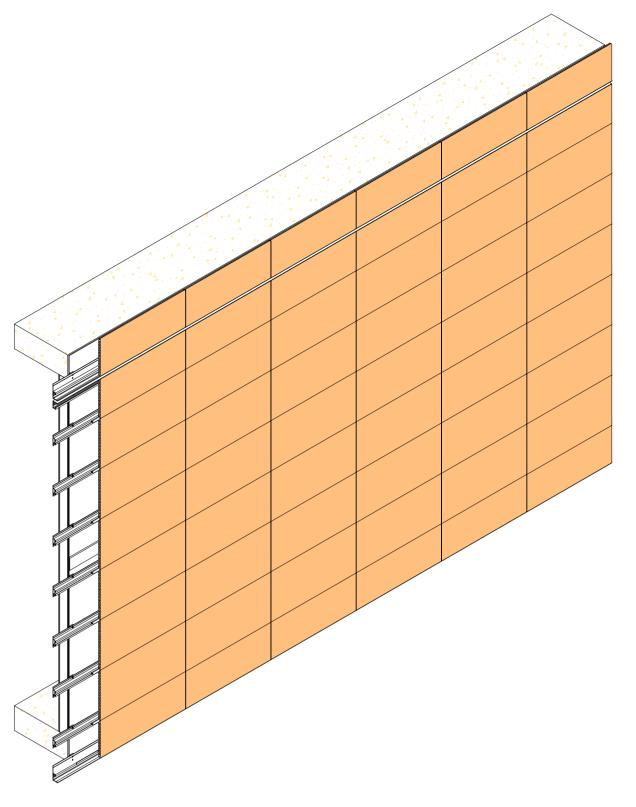
# ASSEMBLING PROCESS



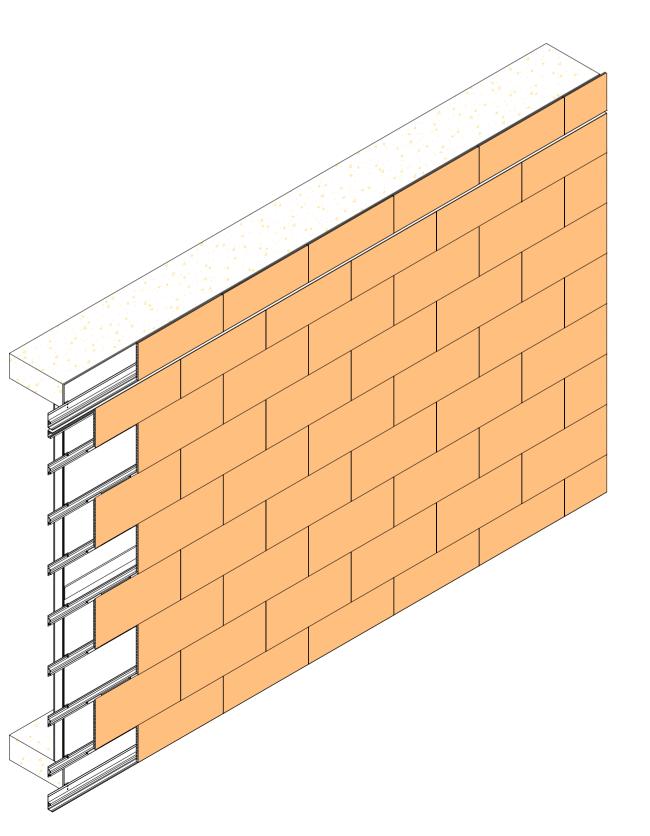
5A. HORIZONTAL NET PATTERN
CONFIGURATION: FT01-02 [1] CLIPS AND GLUE
LINE



5B. HORIZONTAL BRICK PATTERN CONFIGURATION: FT01-02 [1] CLIPS AND GLUE LINE



6A. HORIZONTAL NET PATTERN CONFIGURATION



6B. HORIZONTAL BRICK PATTERN CONFIGURATION

# FOR INFORMATION

# **COPYRIGHT**

These designs, details and/or specifications and the Copyright Therein, remain the property of

# Frontek Australia.

and shall not be divulged in any form whatsoever without written permission of **Frontek Australia.** 

All fixings sizes and types to be engineered by constructors

# DRAWING DESCRIPTION

ASSEMBLING PROCESS

# FACADE TYPE 92 MM STUD WALL

# FRONTEK SYSTEM HORIZONTAL CONFIGURATION

# DRAWN BY BEATRIZ QUINTANA

FIRST DRAWN DATE 16/05/2018


REVIEWED BY

SCALE 1/20 SIZE A3

DRAWING NO. V102



VERTICAL SECTION



FOR INFORMATION

# **COPYRIGHT**

These designs, details and/or specifications and the Copyright Therein, remain the property of

# Frontek Australia.

and shall not be divulged in any form whatsoever without written permission of **Frontek Australia.** 

All fixings sizes and types to be engineered by constructors

# DRAWING DESCRIPTION VERTICAL SECTION

FACADE TYPE
92 MM STUD WALL

# FRONTEK SYSTEM HORIZONTAL CONFIGURATION

DRAWN BY BEATRIZ QUINTANA

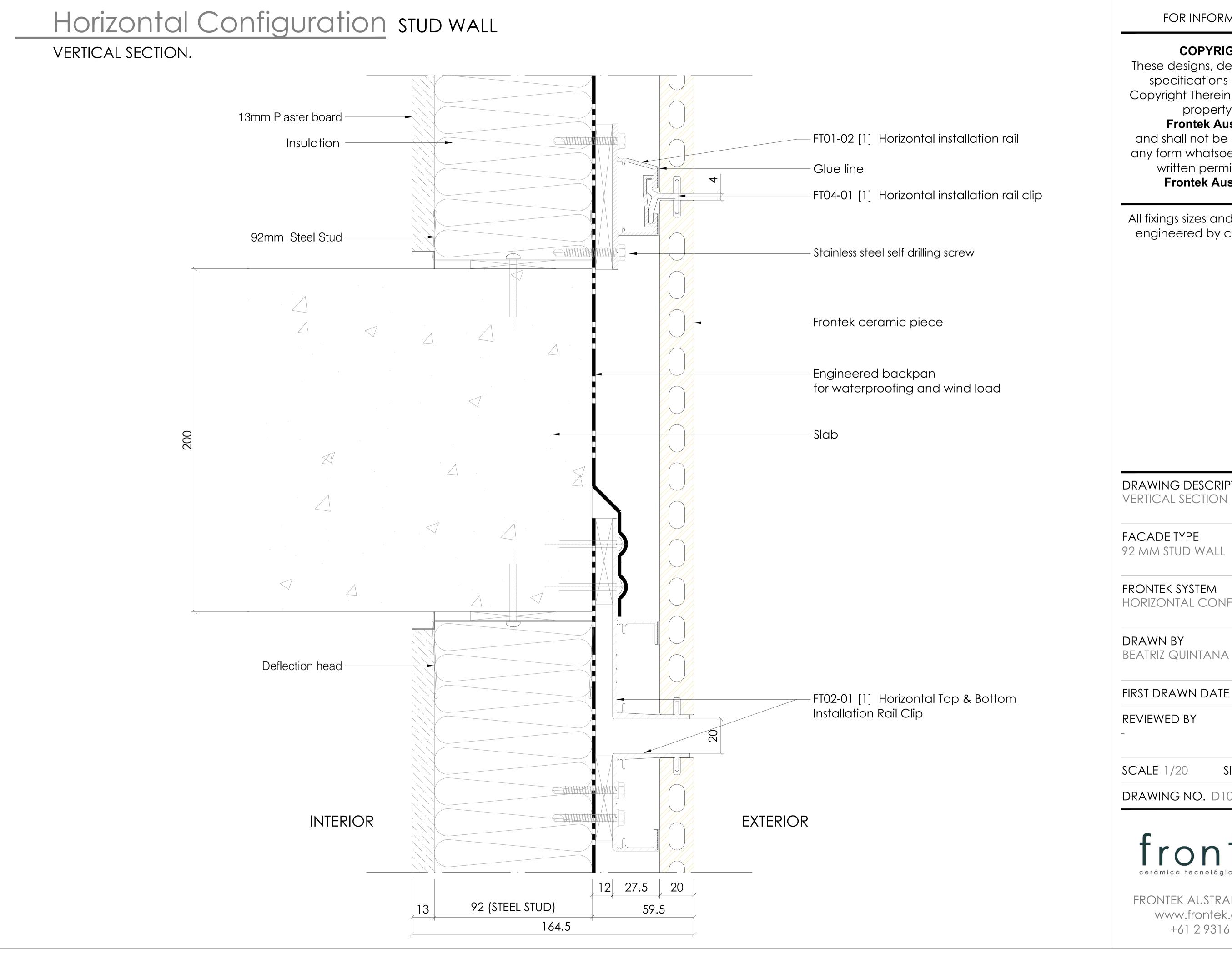
FIRST DRAWN DATE 16/05/2018

REVIEWED BY

SCALE 1/20 SIZE A3

DRAWING NO. D101





FOR INFORMATION

# **COPYRIGHT**

These designs, details and/or specifications and the Copyright Therein, remain the property of

# Frontek Australia.

and shall not be divulged in any form whatsoever without written permission of Frontek Australia.

All fixings sizes and types to be engineered by constructors

# DRAWING DESCRIPTION

FACADE TYPE

FRONTEK SYSTEM HORIZONTAL CONFIGURATION

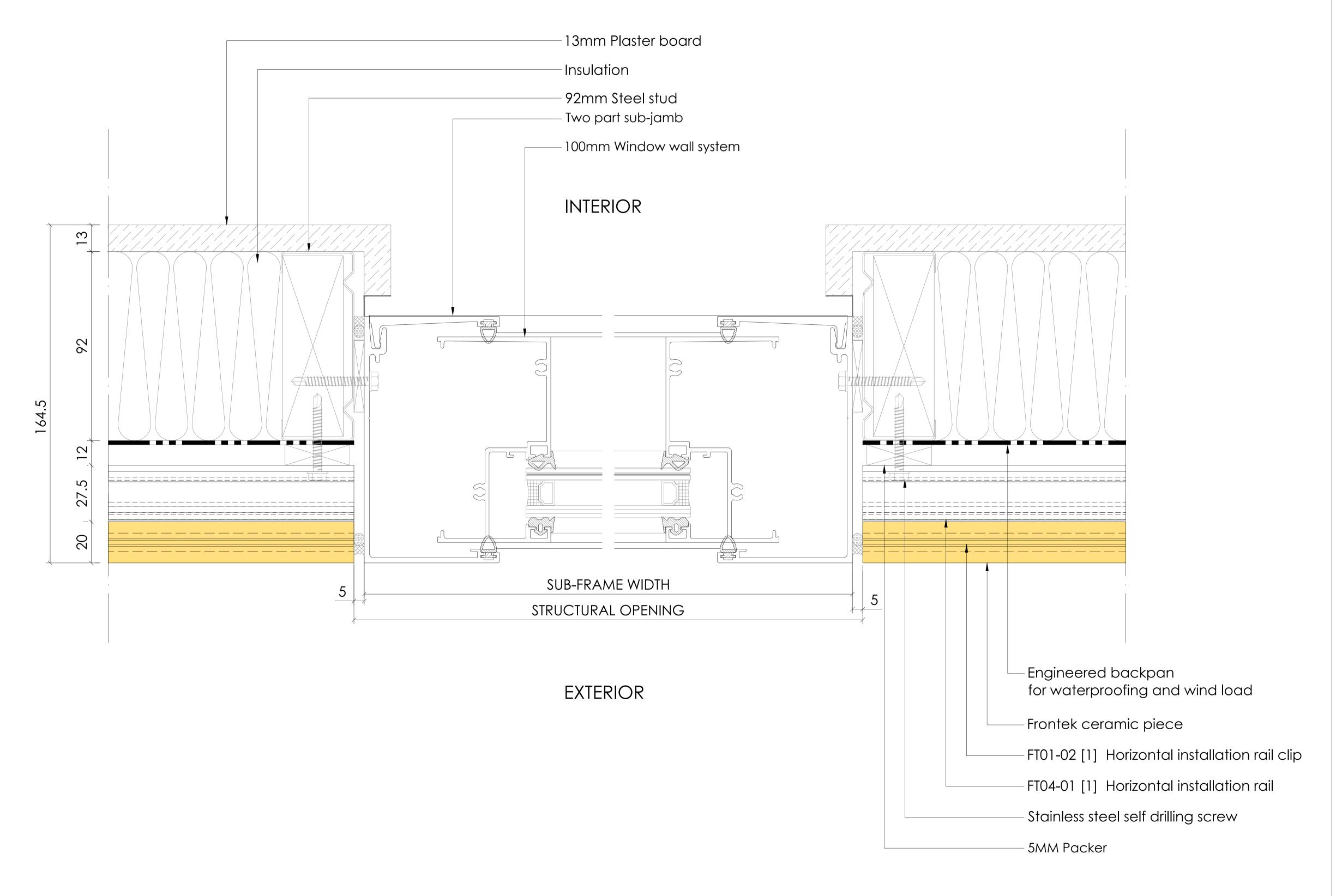
FIRST DRAWN DATE 16/05/2018

SIZE A3

DRAWING NO. D102



HORIZONTAL SECTION.
FLUSH FACADE DETAIL



FOR INFORMATION

# **COPYRIGHT**

These designs, details and/or specifications and the Copyright Therein, remain the property of

# Frontek Australia.

and shall not be divulged in any form whatsoever without written permission of **Frontek Australia.** 

All fixings sizes and types to be engineered by constructors

# DRAWING DESCRIPTION HORIZONTAL SECTION FLUSH FACADE DETAIL

FACADE TYPE 92 MM STUD WALL

# FRONTEK SYSTEM HORIZONTAL CONFIGURATION

DRAWN BY

BEATRIZ QUINTANA

FIRST DRAWN DATE 16/05/2018

REVIEWED BY

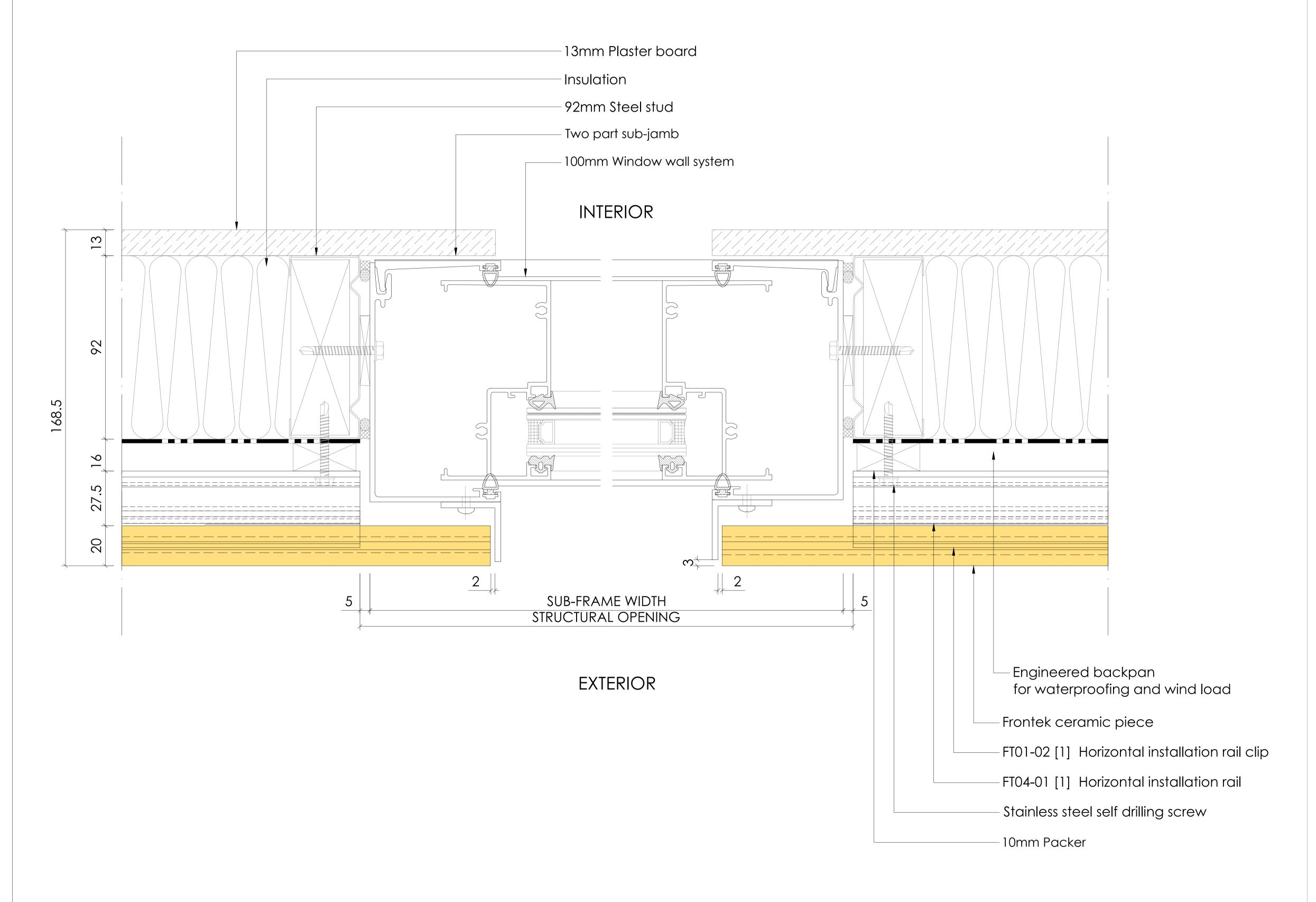
SCALE 1/20 SIZE A3

DRAWING NO. D103



HORIZONTAL SECTION.

REVEAL FACADE DETAIL



# FOR INFORMATION

# **COPYRIGHT**

These designs, details and/or specifications and the Copyright Therein, remain the property of

# Frontek Australia.

and shall not be divulged in any form whatsoever without written permission of **Frontek Australia.** 

All fixings sizes and types to be engineered by constructors

# DRAWING DESCRIPTION

HORIZONTAL SECTION
REVEAL FACADE DETAIL

# FACADE TYPE

92 MM STUD WALL

# FRONTEK SYSTEM

HORIZONTAL CONFIGURATION

# DRAWN BY

BEATRIZ QUINTANA

FIRST DRAWN DATE 16/05/2018

**REVIEWED BY** 

SCALE 1/20

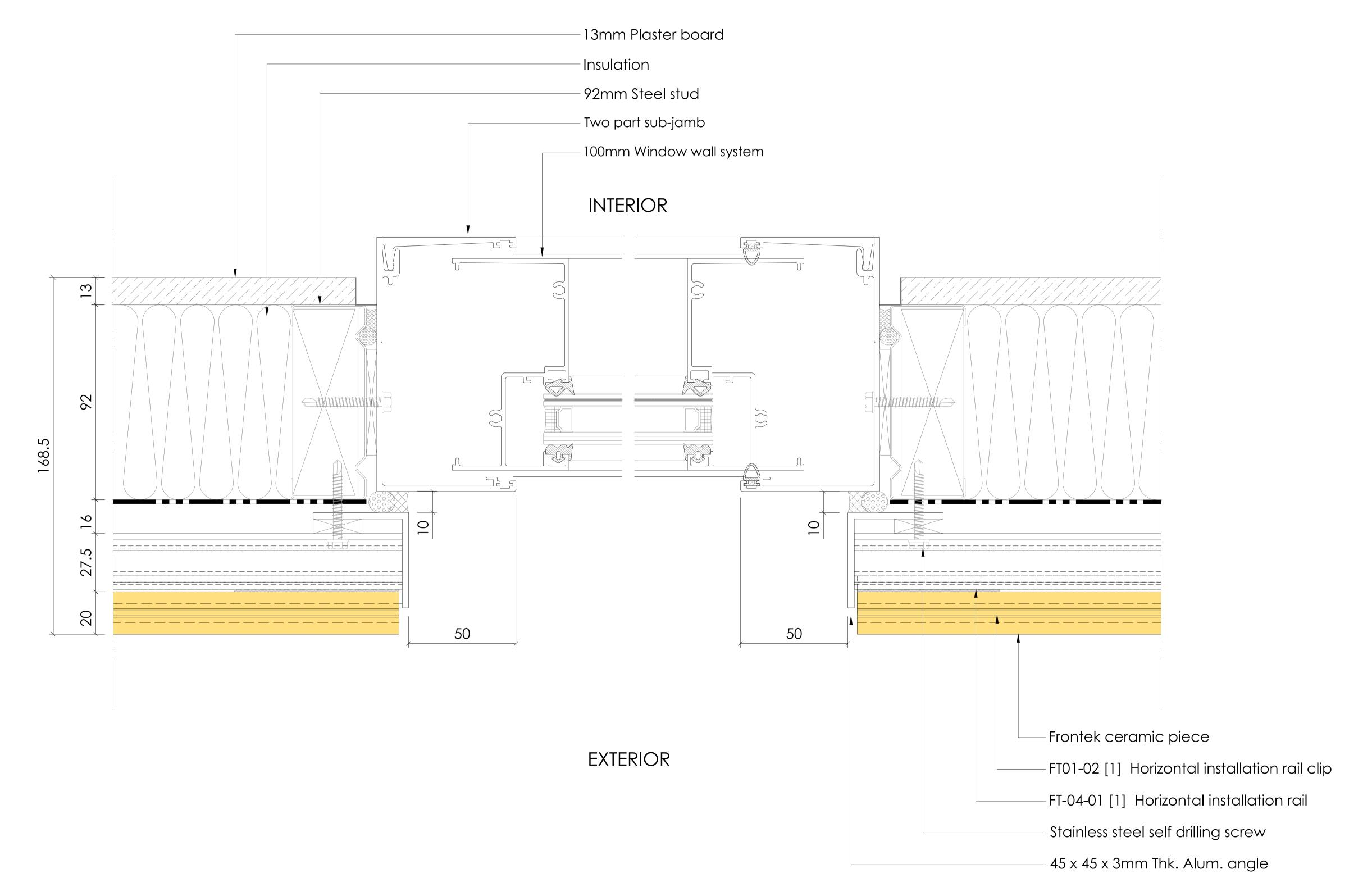
SIZE A3

DRAWING NO. D104



HORIZONTAL SECTION.

REVEAL FACADE DETAIL



# FOR INFORMATION

# **COPYRIGHT**

These designs, details and/or specifications and the Copyright Therein, remain the property of

# Frontek Australia.

and shall not be divulged in any form whatsoever without written permission of **Frontek Australia.** 

All fixings sizes and types to be engineered by constructors

# DRAWING DESCRIPTION

HORIZONTAL SECTION
REVEAL FACADE DETAIL

# FACADE TYPE 92 MM STUD WALL

92 MM STUD WAL

# FRONTEK SYSTEM

HORIZONTAL CONFIGURATION

# DRAWN BY

BEATRIZ QUINTANA

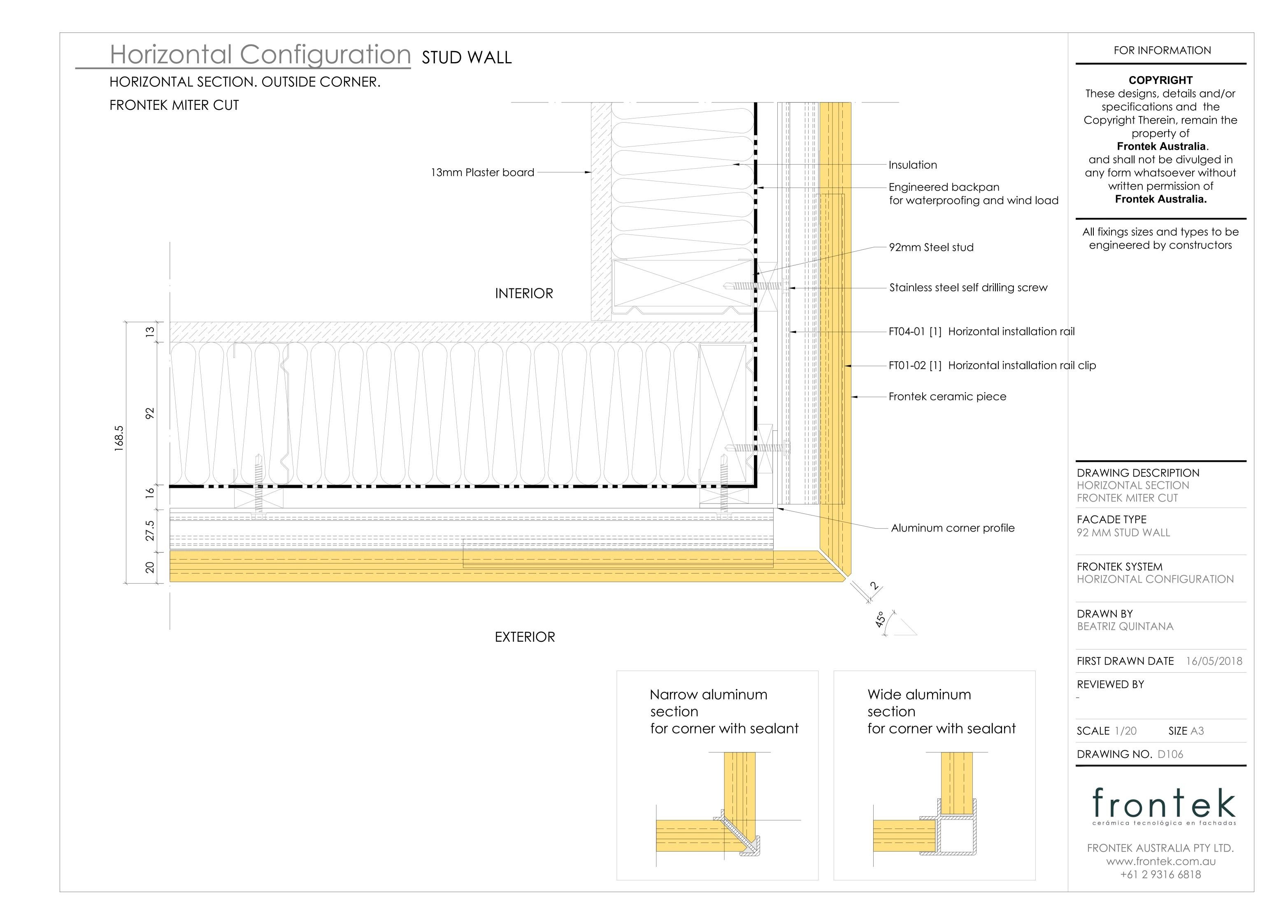
FIRST DRAWN DATE 16/05/2018

REVIEWED BY

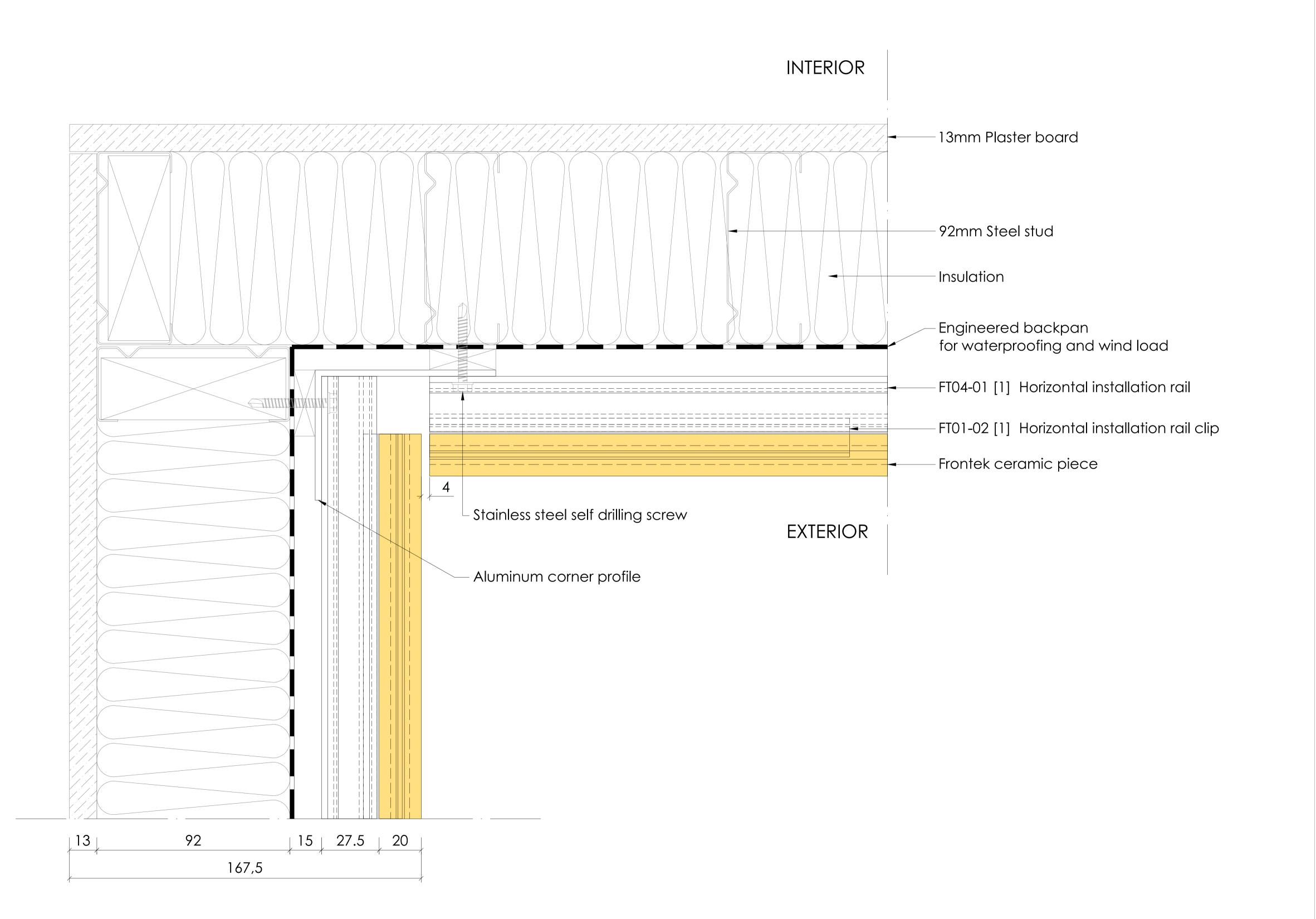
SCALE 1/20 SIZE A3

DRAWING NO. D105





HORIZONTAL SECTION. INTERIOR CORNER.



# FOR INFORMATION

# COPYRIGHT

These designs, details and/or specifications and the Copyright Therein, remain the property of

# Frontek Australia.

and shall not be divulged in any form whatsoever without written permission of **Frontek Australia.** 

All fixings sizes and types to be engineered by constructors

# DRAWING DESCRIPTION HORIZONTAL SECTION INTERIOR CORNER

FACADE TYPE 92 MM STUD WALL

FRONTEK SYSTEM
HORIZONTAL CONFIGURATION

DRAWN BY BEATRIZ QUINTANA

FIRST DRAWN DATE 16/05/2018

REVIEWED BY

SCALE 1/20 SIZE A3

DRAWING NO. D107

