


InnoShade

SOL'ART Louvre

InnoShade SOL'ART louvre systems are architecturally designed and developed to provide solar shading and control through fixed and manually or motorised operable systems.

Creating striking architectural facades that are highly functional in providing privacy, light and solar control are now easily achievable with the InnoShade SOL'ART louvres for both commercial and residential applications.



SOL'ART Louvre Fixed

Fixed blade systems can be set at a predetermined angle dependent on the application.


SOL'ART Louvre Operable - Manual

Manually operable blade systems allow manual adjustment for privacy, light and solar control.

SOL'ART Louvre Operable - Motorised

Motorised operable blade systems allow for the ultimate ease and control, either via a switch, remote or fully automated as part of a building managment system.














* Guide only, span based on reinforced section (with aluminium inserts) and is dependent on region and wind load.







SOL'ART Opening Room

SOL'ART's Opening Roof is perfect for all outdoor areas and spaces that require control and protection from the sun and other natural elements. Motorisation creates the ultimate ease and full control over the amount of light, shade, ventilation and airflow allowed in through the roof. And if connected to a rain sensor, the SOL'ART Opening Roof will automatically close when the first drops of rain start to fall, protecting your guests and your furniture and ensuring the outdoor festivities can continue without disruption.













iron bark



spotted gum



teak



weathered wood




ebor



american oak

*Please bear in mind that colours may appear slightly different on delivery due to the lighting during photo shooting or different computer monitor settings.





Sydney Headquarter

126 O'Connell St, North Parramatta, NSW 2151

P: 1300 787 717 **F**:+61 2 9630 8088

E: enquiry@innowood.com **W**: www.innowood.com





New Zealand Distributor:

Symonite Panels Limited 72 Ellice Road Wairau Valley Auckland

Ph 09 443 3896 09 444 2142

info@symonite.co.nz

Auckland, Hamilton, Wellington, Christchurch



INNOWOOD is committed to finding new ways to do more with less